# New Liskeard Fire Hall Washroom Renovation

## **DRAWINGS LIST** SHEET NO. TITLE COVER PAGE / PLOT PLAN / AS-A1.0 BUILT/DEMO / NEW LAYOUT A2.0 ELECTRICAL / HVAC PLANS

ABBREVIATIONS:

MAX.

MIN.

ABOVE FINISH FLOOR LEVEL CENTER TO CENTER SPEC'D CENTERLINE DWG DRAWING MANUF.

MANUFACTURER U.N.O. MAXIMUM MINIMUM MINUTE

ONTARIO BUILDING CODE **SPECIFIED SPECIFICATIONS** TYPICAL

UNLESS NOTED OTHERWISE

WITHOUT

PROJECT SHALL BE CONSTRUCTED IN STRICT COMPLIANCE WITH THE LATEST EDITION OF THE ONTARIO BUILDING CODE, (LATEST REVISIONS INCLUDED), ALL LOCAL BY-LAWS, ACTS AND ORDINANCES.

PERFORM ALL WORK IN ACCORDANCE WITH THE ONTARIO BUILDING CODE AS A MINIMUM STANDARD, REFER TO APPROPRIATE CSA STANDARDS FOR ADDITIONAL REQUIREMENTS COVERING WORKMANSHIP AND MATERIALS. ALL WORK SHALL CONFORM TO ALL APPLICABLE BY-LAWS AND OTHER CODES AND BODIES HAVING JURISDICTION.

ALL WORKMANSHIP SHALL BE IN COMPLIANCE WITH GOOD TRADE PRACTICES THE CONTRACTOR SHALL BE SOLELY RESPONSIBLE FOR THE STRUCTURAL INTEGRITY OF THE BUILDING DURING ALL PHASES OF THE CONSTRUCTION. THE CONTRACTOR SHALL VERIFY ALL DIMENSIONS AND REPORT ANY

DISCREPANCIES TO FRDD BEFORE PROCEEDING WITH CONSTRUCTION. CONTRACTOR TO ASSUME THAT DETAILS ARE TYPICAL FOR ALL LIKE AND / OR SIMILAR CONDITIONS THROUGHOUT AREA OF THE WORK.

ALL MATERIALS AND / OR ASSEMBLIES LISTED ON THIS PROJECT SHALL BE IN COMPLIANCE WITH THE PERFORMANCE RATINGS OF THE ONTARIO BUILDING CODE AND / OR APPLICABLE REQUIREMENTS OF ALL APPROVAL AGENCIES. ALL NECESSARY CONTRACT HARDWARE & ANY OTHER INCIDENTAL ITEMS NECESSARY FOR A COMPLETE JOB, SHALL BE OF ACCEPTABLE QUALITY, STRENGTH, FINISH, SIZE AND DURABILITY.

ALL MATERIALS SHALL BE NEW & OF GOOD QUALITY.

ALL FINISHES AND HARDWARE (TYPE AND COLOR) TO BE SELECTED BY CLIENT. CONTRACTOR TO COORDINATE WITH CLIENT. DETAILED LAYOUT OF ALL CABINETRY ARE DESIGNED BY OTHERS.

ELECTRICAL. HVAC, PLUMBING, SEPTIC SYSTEM AND LANDSCAPING DESIGNS BY OTHERS (IF APPLICABLE)

LOCATION OF ALL ELECTRICAL, PLUMBING, MECHANICAL AND HVAC EQUIPMENT TO BE COORDINATED BY CONTRACTORS OR OTHERS.

SUBMIT A MINIMUM OF ONE (1) COPY OF SHOP DRAWINGS OF ALL EQUIPMENT, FIXTURES, DOORS AND WINDOWS SPECIFIED UNDER THIS CONTRACT FOR CLIENT TO REVIEW PRIOR TO PLACING PURCHASE ORDERS. REVIEWED SHOP DRAWINGS ARE DEEMED AS EVIDENCE OF ACCEPTANCE OF SUBMITTED PRODUCTS. SHOP DRAWINGS WILL BE RETURNED ELECTRONICALLY.

# **CARPENTRY NOTES:**

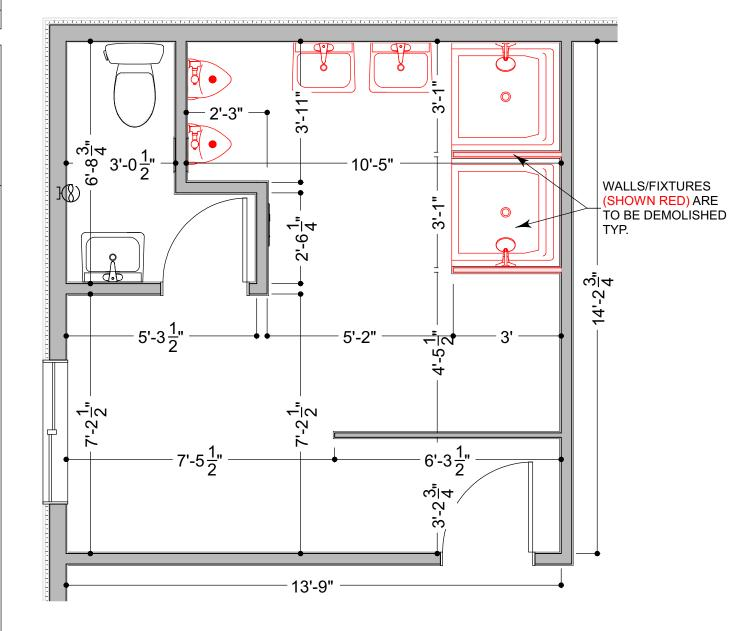
WOOD FRAMING SHALL CONFORM TO THE REQUIREMENTS OF PART 9 OF THE ONTARIO BUILDING CODE AND SHALL BE RIGIDLY AND SECURELY CONNECTED, REFER SPECIFICALLY TO TABLE 9.23.3.A FOR NAILING PRACTICE IN GENERAL. MISCELLANEOUS FRAMING LUMBER SHALL BE NO. 2 GRADE OR BETTER SPRUCE, PINE OR FIR SPECIES TO C.S.A. STANDARD 0141-1970.

A ALL MEASUREMENTS ARE TO THE OUTSIDE / INSIDE EDGE OF CONCRETE, EDGE OF FRAMING, EDGE OR CENTER OF OPENINGS UNLESS OTHERWISE INDICATED

B OPENING DIMENSIONS ARE MEASURED TO THE CENTER OF NEW WINDOWS

C DOOR ROUGH OPENINGS THAT ARE NOT DIMENSIONED SHALL BE LOCATED AT 4 1/2" TO 6" FROM WALL FRAMING (or) SHALL BE CENTERED IN THE HALLWAY, CORRIDOR OR ROOM THAT IT SERVES.

AREA SCHEDULE

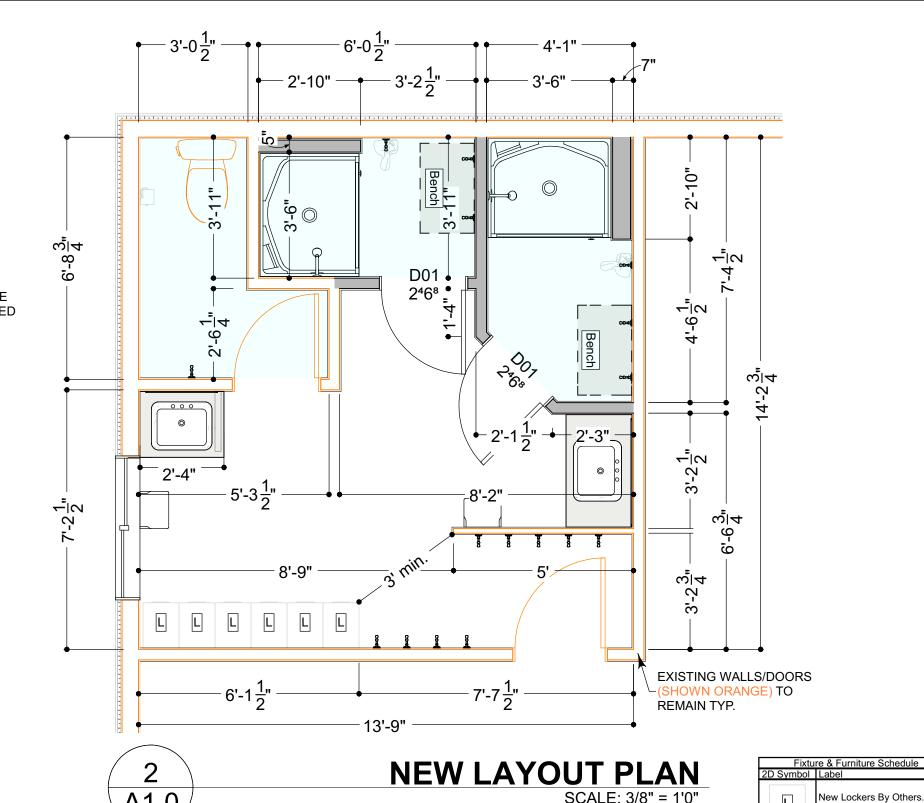


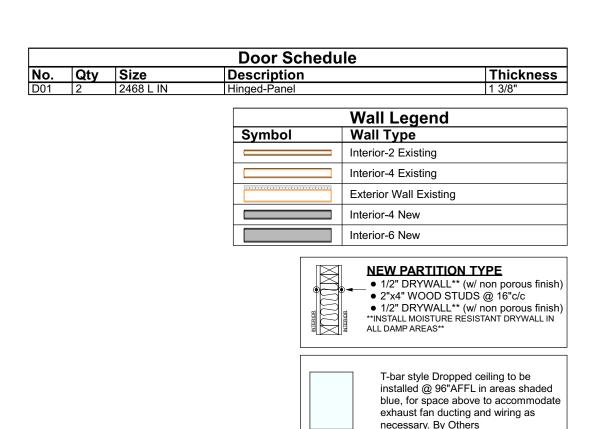
AS-BUILT / DEMO

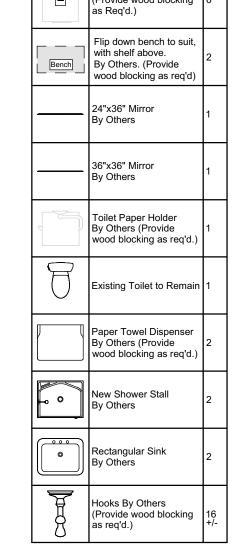




SITE PLAN SCALE: N/A = 1'0"









Plan Orientation Rev. Description

Issued for Client Review Preliminary Issued for Client Final Review Issued for Construction / Permit

FOR CONSTRUCTION

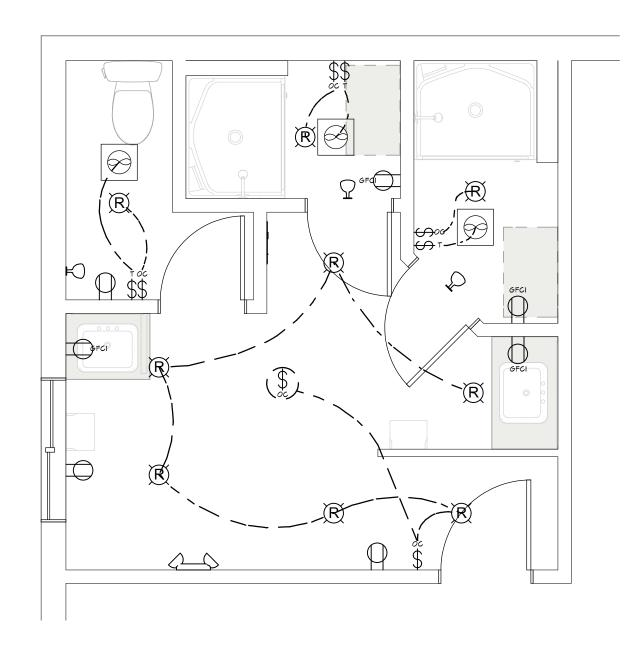
Date 25.02.06 25.02.25 25.03.07

Client N.L. Fire Department 28 Wellington St S **New Liskeard** P0J 1P0

**Drawing Title** Floor Plan / Notes **Project Title** N.L. Fire Hall Washroom Renovation **Professional Stamp** REVIEWED THIS DOCUMENT AND TAKE ESPONSIBILITY FOR THIS DESIGN, I AM QUALIFIE IBSECTION 3.2.4 OF DIVISION C OF THE BUILDING

Scale Project No. 25010 As Indicated **Sheet Size** 18" X 24" 2025-03-07 **Drawing No.** Revision A1.0Drawn By FR

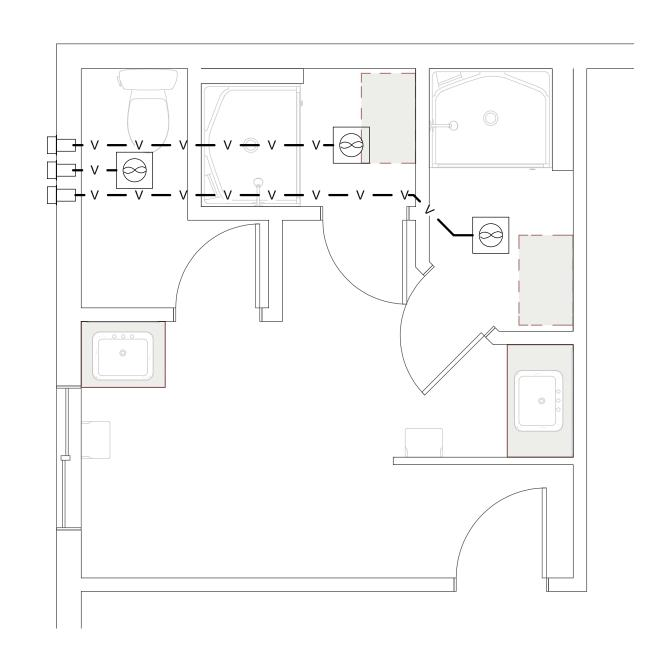
FRDRAFTING.COM | FRIVARD@FRDRAFTING.COM | 705.648.8663



ELECTRICAL PLAN

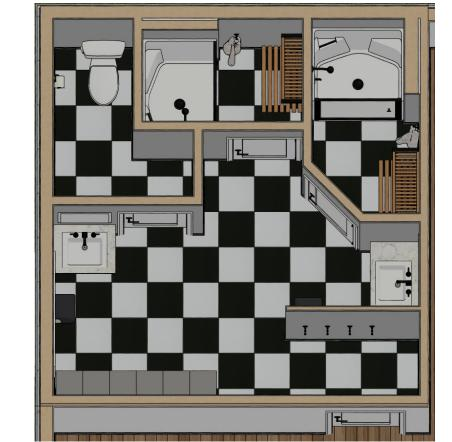
SCALE: 3/8" = 1'0"

| Electrical & Mechanical Legend |     |  |  |  |  |
|--------------------------------|-----|--|--|--|--|
| Symbol                         | Qty | Description  |  |  |  |
|                                | 1   | Existing Electrical Panel to Remain                              |  |  |  |
| \$%                            | 5   | Occupancy Sensor 4-Wall Mounted & 1-Ceiling Mounted              |  |  |  |
| \$                             | 3   | Timer Switch for Exhaust Fans                                    |  |  |  |
| R                              | 9   | 4" LED Recessed Light or Equivalent By Others                    |  |  |  |
|                                | 1   | 30 Minutes Emergency Double Head Light By Others                 |  |  |  |
|                                | 3   | 30 Minutes Emergency Single Head Light By Others                 |  |  |  |
| GFCI                           | 4   | GFCI Receptacle  |  |  |  |
|                                | 3   | Duplex Receptacle  |  |  |  |
|                                | 3   | Bath Exhaust Fan w/ min. 1 CFM/FT2 c/w 5" SOLID DUCT to Exterior |  |  |  |
|                                | 3   | Exterior Vent Exhaust Hood to Suit                               |  |  |  |
|                                | 1   | 5" Solid Exhaust Ductwork  |  |  |  |

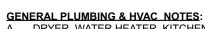


A2.0

MECHANICAL PLAN
SCALE: 3/8" = 1'0"



RENDERING FOR ILLUSTRATION ONLY



A2.0

- GENERAL PLUMBING & HVAC NOTES:

  A. DRYER, WATER HEATER, KITCHEN AND BATHROOM VENTING SHALL EXHAUST TO THE OUTSIDE OF THE BUILDING AND BE EQUIPPED WITH A BACK DRAFT
- B. TUBS/SHOWERS SHALL BE PROVIDED WITH INDIVIDUAL CONTROL VALVES OF THE PRESSURE BALANCE OR THE THERMOSTATIC MIXING TYPE. THE WATER TEMPERATURE SHALL BE AT A MAXIMUM OF 60°C.
- EXISTING DUCT WORK FOR HEATING TO REMAIN. ALL DUCTING SHALL BE SECURED, SEALED AND INSULATED AS APPROPRIATE.
- PLUMBING TO BE IN STRICT COMPLIANCE W/ PART 7 OF THE OBC
- DRAINAGE PIPING 4" MIN SLOPE 1/8" PER FT DRAINAGE PIPING 3" OR LESS MIN SLOPE 1/4" PER FT..
- 4" VENT PIPE TO EXTEND THROUGH ROOF TO OPEN AIR
- FD TRAPS TO BE EQUIPPED WITH MECHANICAL TRAP SEAL PRIMERS
- DWV PIPING ABS B181.1 OR PVC B181.2 WATER SERVICE PIPE -CSA B-137.1 (SERIES 160) OR COPPER ASTM B88
- WATER SUPPLY PIPE CSA B-137.5 PEX
- TS PRIMER WATTS A-200 LF AIR ADMITTANCE VALVE MAY BE USED IF PROPER VENTING IS IMPRACTICAL

|             |                       | Plan Orientation |
|-------------|-----------------------|------------------|
|             | Francis Riverd        |                  |
| THE RESERVE | - Drafting & Design - |                  |
|             |                       |                  |

| on | Rev. | Description                          | Dat   |
|----|------|--------------------------------------|-------|
|    | 0    | Issued for Client Review Preliminary | 25.02 |
|    | 0    | Issued for Client Final Review       | 25.02 |
|    | 0    | Issued for Construction / Permit     | 25.03 |
|    |      |                                      |       |
|    | F    | FOR CONSTRUCT                        | ION   |

Date Client 25.02.06 N.L. Fire Department 25.02.25 25.03.07 28 Wellington St S New Liskeard P0J 1P0

**Drawing Title Project Title** Washroom Renovation

Elec. / Hvac Plan N.L. Fire Hall

Project No. Scale 25010 As Indicated **Professional Stamp** "I REVIEWED THIS DOCUMENT AND TAKE
RESPONSIBILITY FOR THIS DESIGN. I AM QUALIFIED I
THE APPROPRIATE CLASSES/CATEGORIES AS PER
SUBSECTION 3.2.4 OF DIVISION C OF THE BUILDING Sheet Size 18" X 24" 2025-03-07 Drawing No. Revision Drawn By FR

FRDRAFTING.COM | FRIVARD@FRDRAFTING.COM | 705.648.8663